Multnomah County Sheriff's Office

Monthly Jail Report, December 2024



Multnomah County Sheriff's Office - Nicole Morrisey O'Donnell, Sheriff 501 SE Hawthorne Blvd., Suite 350 Portland OR 97214 503-988-4300 (TTY 503-988-4500) www.mcso.us/site/

December 2024 Summary and Reference Page

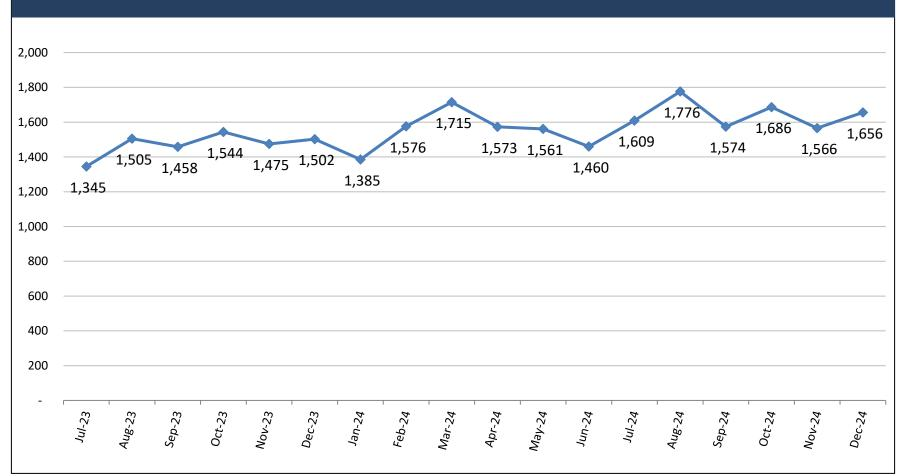
Standard bookings p. 3 1,656 Forced Releases (Emergency Population Releases) p. 9 0 Average Length of Stay p. 11 16.56 days Capacity p. 14 1,130 beds Average Daily Population p. 14

931 (82% of capacity)

This report is a monthly publication of MCSO's Planning and Research Unit. We appreciate any suggestions or feedback you may have. Please feel free to contact us at <u>mcsopandr@mcso.us</u>.

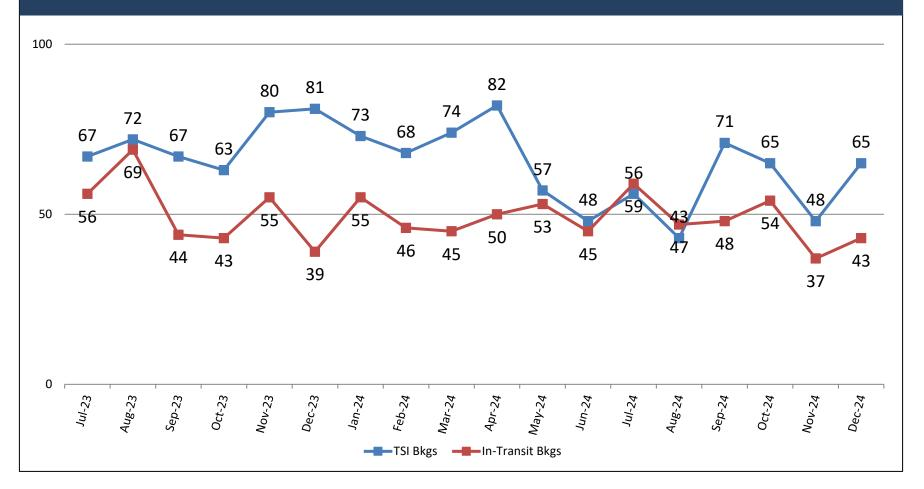
Kevin Maurelli Peter Pincetl Morgan Stahl Alain Busto

Standard Bookings



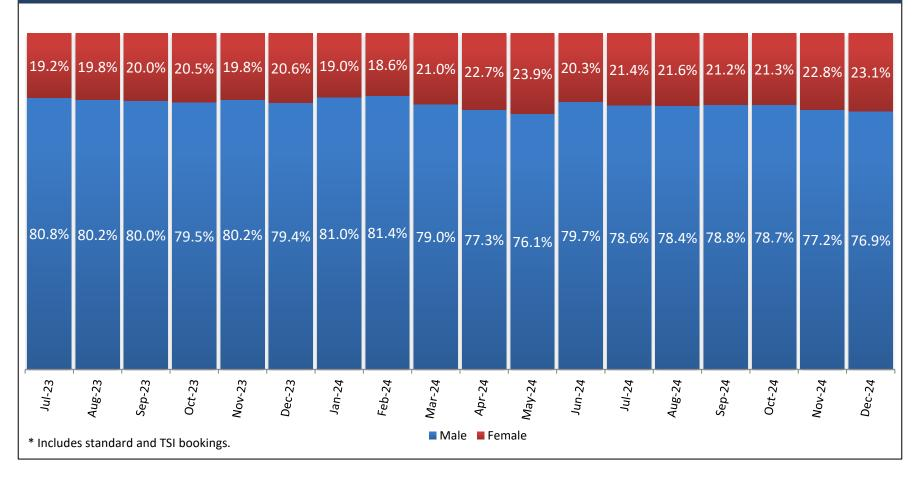
Standard bookings totaled 1,656 in December, averaging 53 bookings per day.

Turn-Self In and In-Transit Bookings



In-Transit bookings are individuals being held for other jurisdictions while being transported. While those In-Transit may stay overnight, they do not impact the daily jail system count. Turn-Self In (TSI) bookings are those in which a person has been sentenced and ordered to return to jail at a later date.

Gender Composition of Bookings



The percent of females and males booked is typically between 17 - 22% and 78 - 83%, respectively.

Ethnic Composition of Bookings

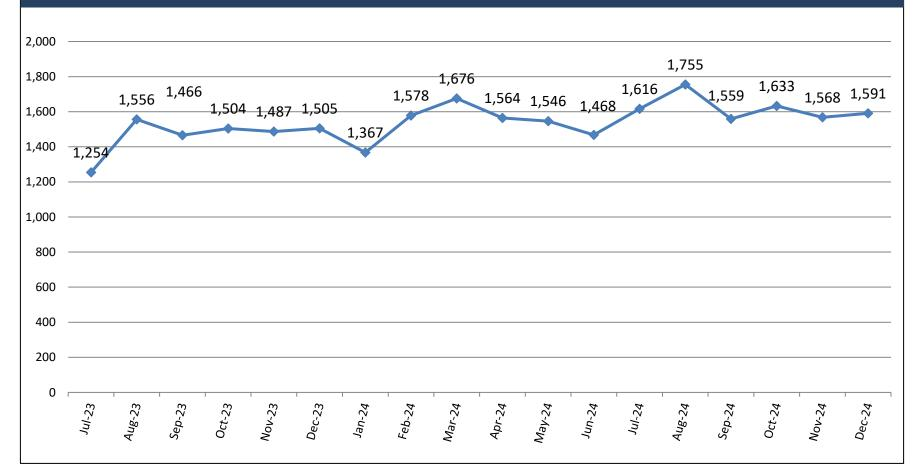
4.1%	2.2%	3.9%	2.9%	3.7%	4.4%	3.0%	2.7%	2.9%	3.9%	3.7%	3.5%	4.0%	3.8%	4.7%	3.9%	3.5%	3.4%
13.2%	14.6%	14.4%	15.4%	12.4%	12.7%	14.0%	13.7%	13.3%	14.0%	14.2%	15.2%	13.5%	13.6%	14.7%	16.0%	13.3%	13.7%
2.3%	2.7%	2.4%	2.0%	2.3%	1.8%	2.4%	1.8%	2.3%	1.8%	1.9%	2.1%	1.3%	1.5%	2.1%	1.9%	1.7%	2.0%
20.7%	21.1%	22.4%	22.0%	23.9%	21.2%	21.0%	22.3%	20.9%	22.7%	20.4%	21.6%	20.2%	22.0%	20.0%	20.2%	21.3%	21.3%
59.6%	59.2%	56.9%	57.7%	57.6%	59.8%	59.3%	59.4%	60.4%	57.5%	59.9%	57.6%	60.9%	59.1%	58.2%	57.9%	60.0%	59.4%
Jul-23	Aug-23	Sep-23	Oct-23	Nov-23	Dec-23	Jan-24	Feb-24	Mar-24	Apr-24	May-24	Jun-24	Jul-24	Aug-24	Sep-24	0ct-24	Nov-24	Dec-24
* Include	es standa	rd and TS	SI booking	gs.	■ Whi	te 📕 Bla	ck 🔳 Na	ative Ame	er 🔳 His	spanic	Asian	Other					

The Multnomah County Sheriff's Office recognizes the right for people to self-identify their race/ethnicity and the limitations the current booking data system has in this regard. Demographics for Multnomah County can be found at: <u>https://data.census.gov/profile/Multnomah County, Oregon?g=050XX00US41051</u>

December 2024 Monthly Jail Report

Total Releases

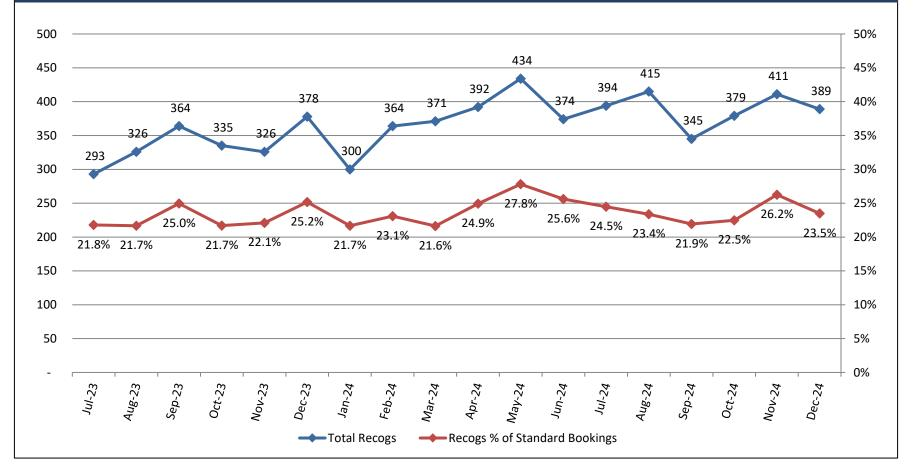
(standard bookings only)



Releases among standard bookings averaged 51 per day in December.

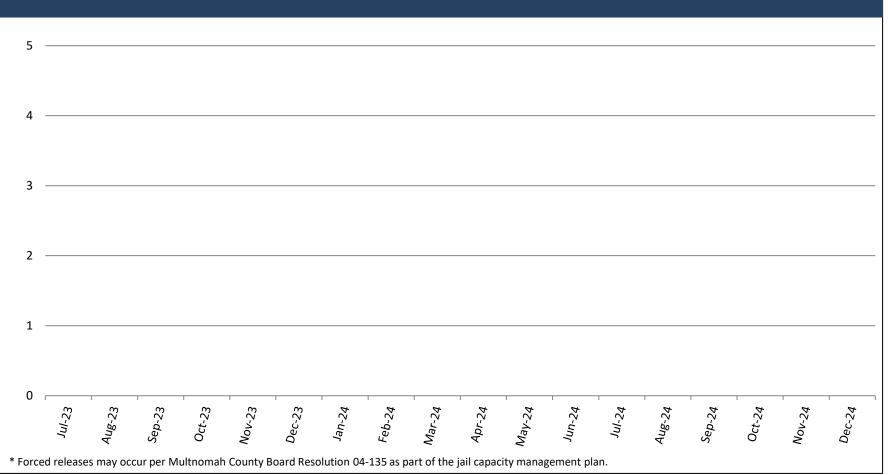
Recognizance Releases

(subset of total releases)



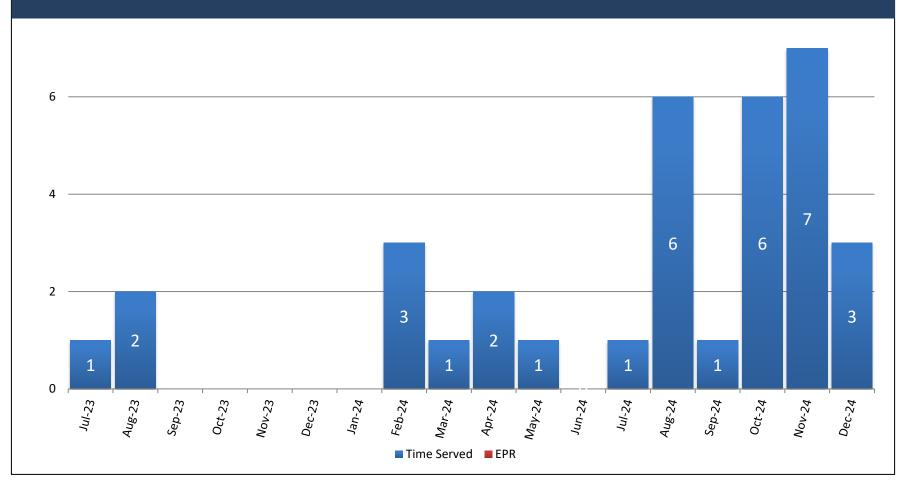
Recognizance releases averaged 13 per day in December. Just over 23% of all standard bookings were released on their own recognizance in December.

Forced Releases (EPRs)



There were no forced releases in December or in the previous 18 months.

Releases between 12 AM and 8 AM



In December, there were three releases between Midnight and 8 AM of individuals who had served their sentence. This included one court ordered release for 7 AM.

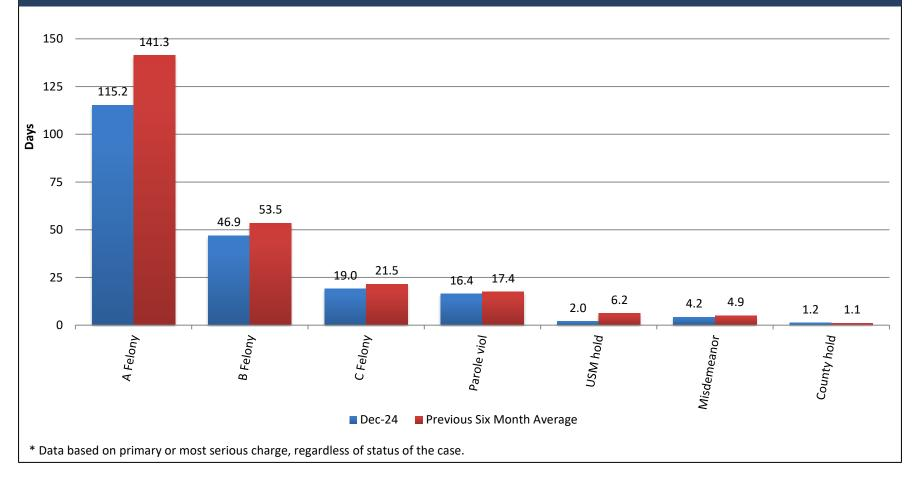
Average Length of Stay (in days)



The average length of stay was 16.56 days for people released in December.

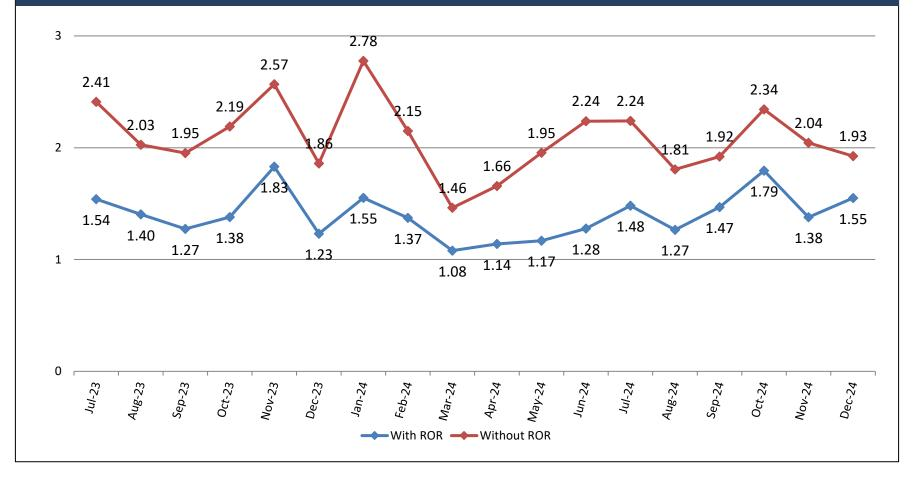
Average Length of Stay by Charge Priority

(for releases during the month)



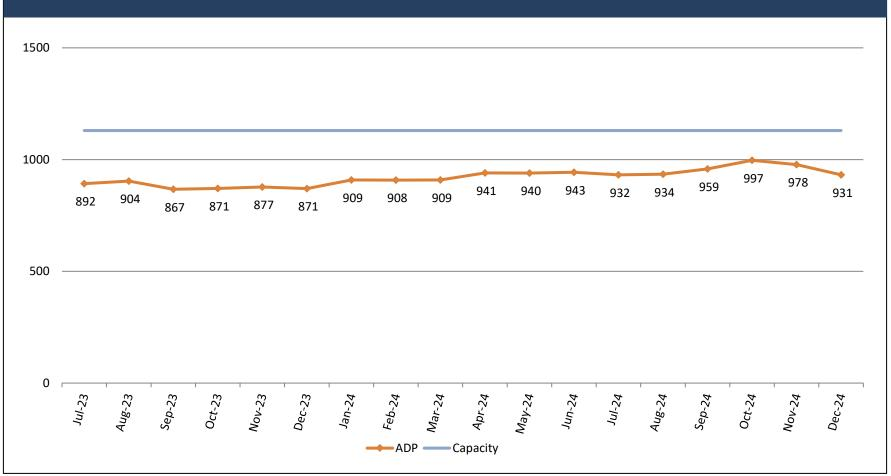
The average length of stay for releases in December was lower than the previous six-month average for most charge types, except County Holds which was higher.

Median Length of Stay (in days)



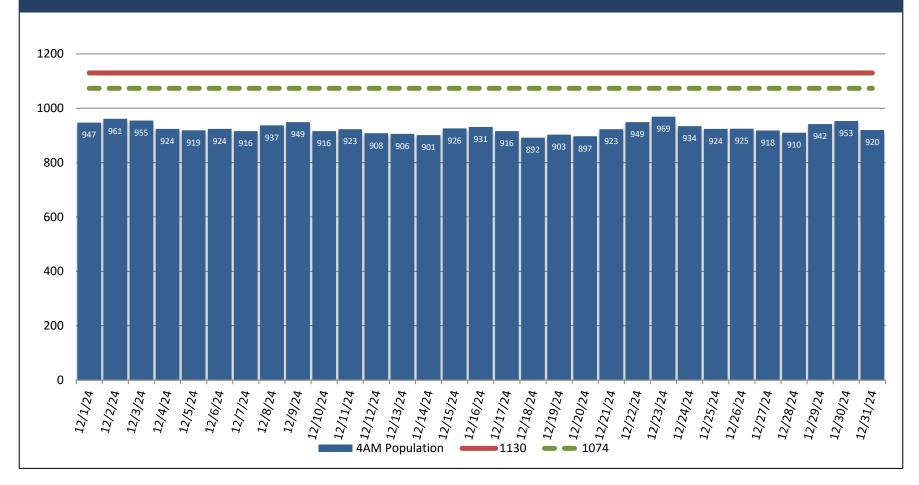
The median length of stay was 1.55 days for December releases. Removing Releases on Recognizance (ROR) results in a median length of stay of 1.93 days.

Average Daily Population



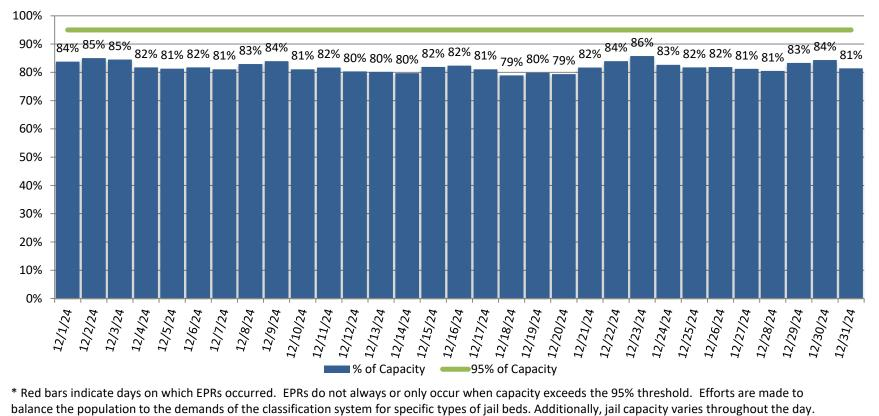
On July 1, 2023, the budgeted jail capacity increased to 1,130 jail beds. The average daily population in December was 931 which is 82% of the budgeted capacity.

Daily Population



The 4 AM daily population did not exceed 95% of budgeted capacity in December.

Percentage of Capacity by Day



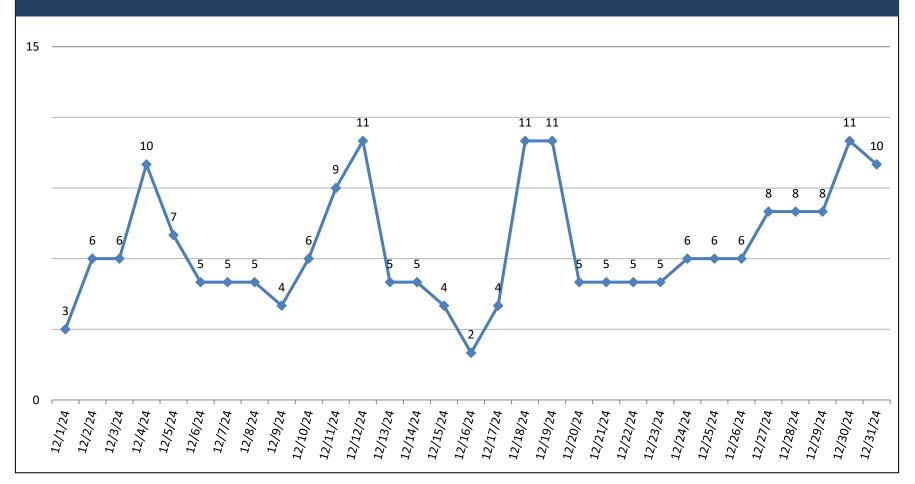
These capacity calculations are based on 4 AM population counts.

On November 14, 2018, the Multnomah County Board of Commissioners adopted an amended Jail Capacity Management Plan. Renamed the Emergency Population Release Plan, the plan re-states the existence of a jail population emergency when the population exceeds 95% of capacity (1,130) and updates the processes established to resolve the emergency.

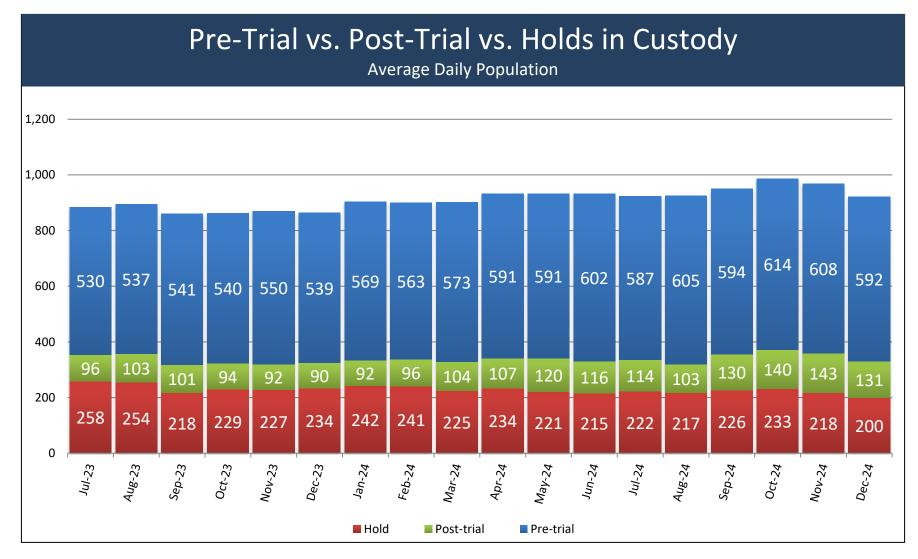
December 2024 Monthly Jail Report

A Safe and Thriving Community for Everyone

Daily Count of Exclusive U.S. Marshal Adults in Custody

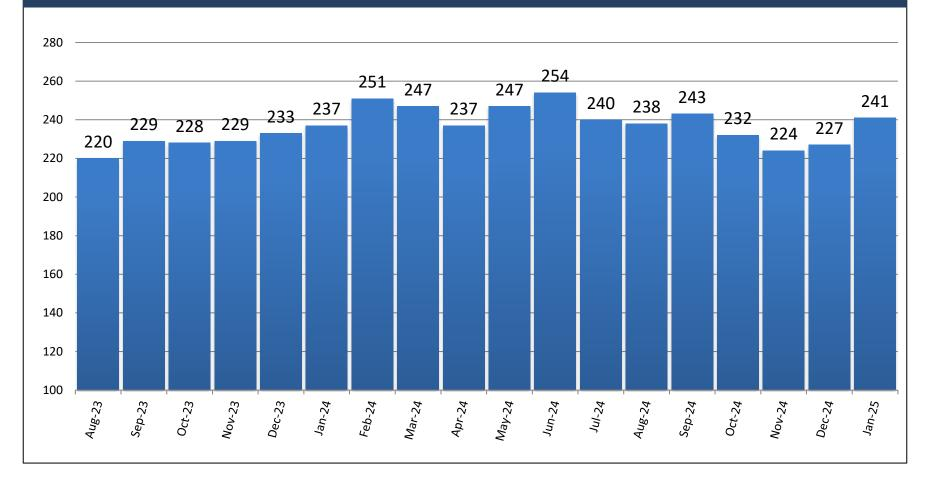


December averaged 7 US Marshal adults in custody per day. As US Marshal counts per day may change over time, these data are as January 10, 2025.



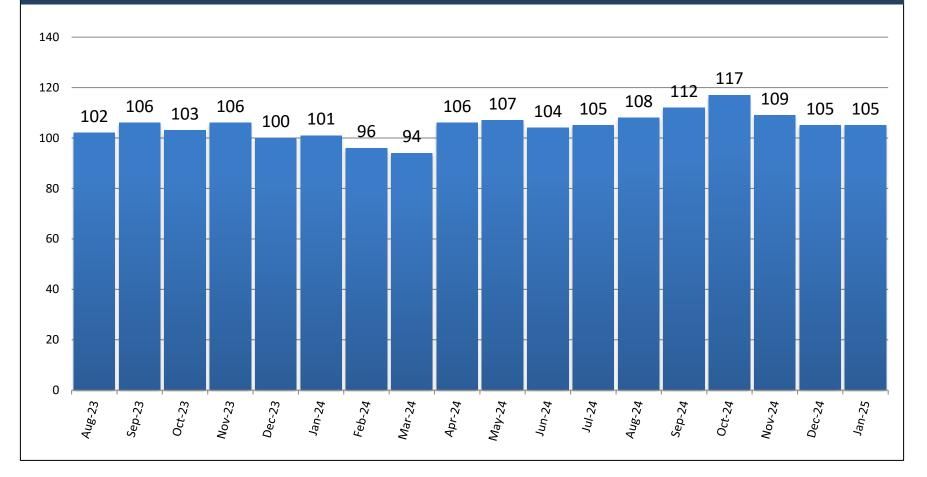
In December, the average daily population of those in pre-trial decreased.

Count of Persons Held Pre-trial more than 150 Days on First Day of Month

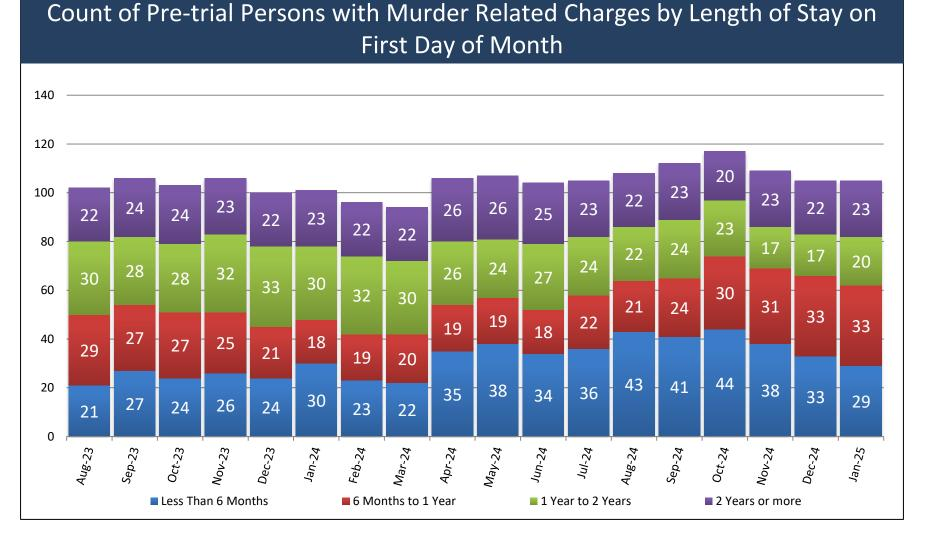


On January 01, 2025, 241 people were held in pre-trial custody for more than 150 days.

Count of Persons Held Pre-trial on Murder Related Charges on First Day of Month

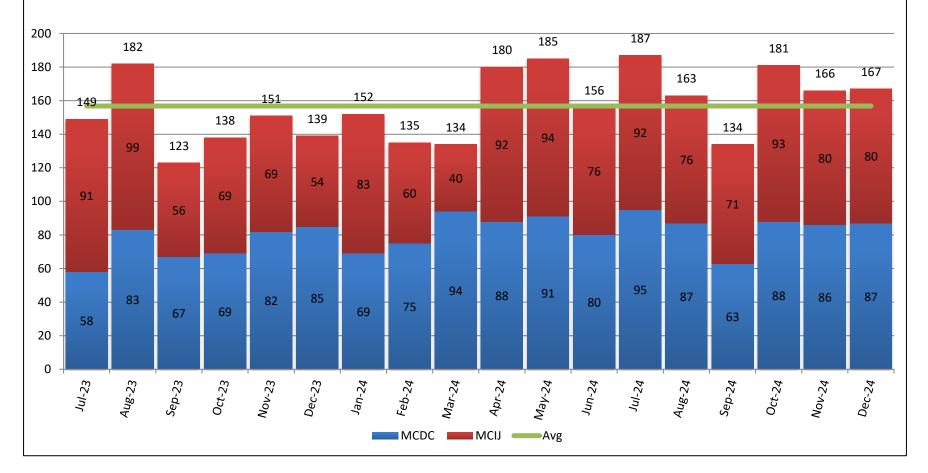


There were 105 people held pre-trial on murder related charges on January 01, 2025.



Persons held on murder related charges tend to have higher lengths of stay while awaiting the outcomes of their trials. Monitoring this group provides information about how quickly these serious charges are resolved.

Jail Misconduct Hearings



Tracking the number of misconduct hearings informs jail management about classification, housing, and other operational issues.